

## **SL16 Manual**

## **TECHNICAL FEATURES**

**OPTICAL FEATURES** 

LED lamps materials

Cart material



## Description

It is ideal for the situations where vehicle traffic management must be manually adjusted. Equiped with a wireless remote control to activate manually green or red light.



Light source	LED
Optics	Single sided (3xBasic211); 360° (400 LED series)
Colour	Green - Amber - Red (3xBasic211); Amber (400 LED series)
Lamps diameter	3 x Basic 211 + 400 LED series
Optic lifetime	> 50,000 hours
ELECTRICAL FEATURES	
Power supply	12 Vdc (11 ÷ 15 Vdc)
Power consumption	3 W (3xBasic211); 10.8 W (400 LED series)
Range in free space	40 m
Insulation class	Class III
MECHANICAL FEATURES	
Operating temperature	-10°C ÷ +55°C
400 LED series IP protection Degree	IP65
LED lamps IP protection Degree	IP65
Cart IP protection Degree	IP54
Weight	25 Kg (without battery)
Dimensions (Open)	787 x 440 x 2215 mm
Dimensions (Closed)	980 x 440 x 640 mm
Adjustable height	1965/2090/2215 mm
400 LED series materials	Polycarbonate (Lens); ABS (Base)





Polycarbonate (Lens); PA6 (Body)

Painted galvanized steel

Rev. 3.0
29/09/2023

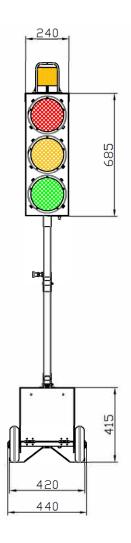


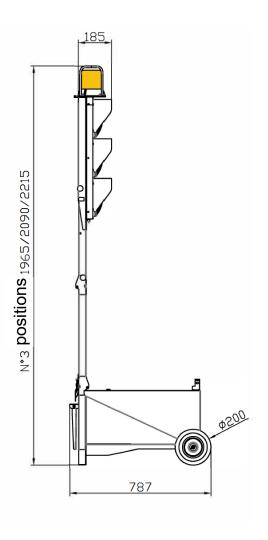
Approved TEC

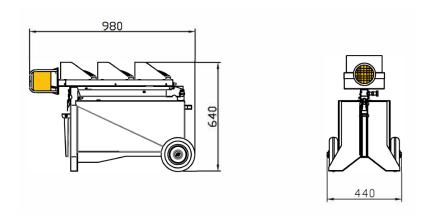


Approved AQ









Rev. 3.0 29/09/2023



Approved TEC



Approved AQ